Fitting for 4 wooden or metal shutters up to 60 kg (132 lbs.), with screwed on running track. Ceiling or architrave mounting.

Product highlights

Aesthetics Attractive design solution for exciting and

modern façade design

Security The shutters withstand even stormy winds,

both open and closed

Technical specifications

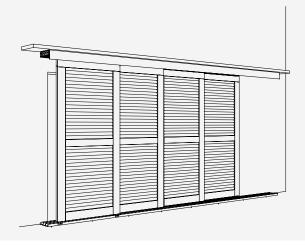
Max. 60 kg (132 lbs.)

↑ Max. 3200 mm (10' 5 31/32")

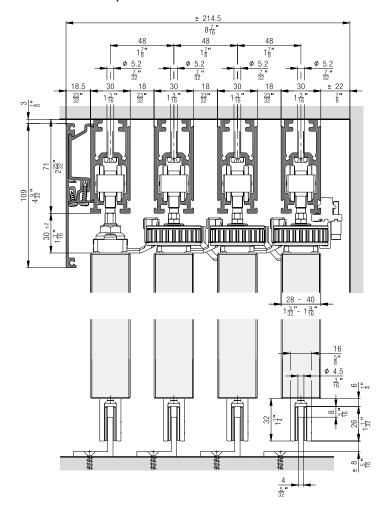
550–1200 mm (1' 9 21/32" to 3' 11 1/4")

(Max. shutter area 3.84 m² (41 ft²))

28–40 mm (1 3/32" to 1 9/16")



Installation examples



Set for 4 sliding shutters up to 60 kg (132 lbs.)

	No.
Hawa Frontslide 60 A Telescopic, for 4 sliding shutters	25122

Set consisting	of:	25122	No.
	Two-wheeled running gear, M8, plastic wheels	8	17119
	Top fixing plate, with suspension bolt M8, stainless steel	8	24562
	Track stop, with adjustable retainer	2	17027
	Clamp for toothed belt	1	24777
9	Guide pulley wheel, with fixing plate, long	3	20139
	Guide pulley wheel, with fixing plate, short	3	20140
	Driver, wide	3	20141
8	Driver, narrow	2	20142
	Driver counter-plate, wide	1	20246
	Toothed belt, 2.7 m (8'10 5/16"), fibre glass reinforced, black	3	20208

Connecting pins for running tracks

	No.
Connecting bolts, 6-piece set	17221

Panels

		mm (inch)	No.
	Cover panel, aluminum, anodized	3500 (11' 5 25/32'')	24845
		6000 (19' 8 7/32'')	24808
		cut to size	24809
	Cover panel, aluminum	6000 (19' 8 7/32'')	24810
		cut to size	24811

Panel attachment components

		No.
The state of the s	Parts for fitting running track cover, at least every 500 mm (1' 7 11/16"), 5-piece set	24767

Guides

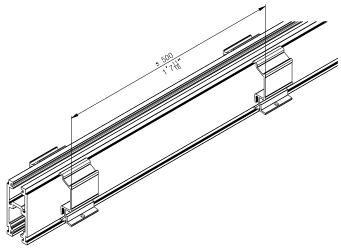
	No.
Floor guide unit, short, for guide track	24543
Floor guide unit, long, for guide track	24544
Guide slider, for screw fixing	24542

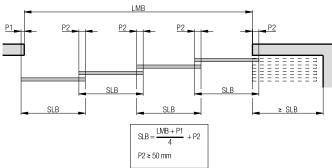
Running tracks

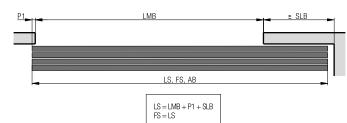
	mm (inch)	No.
Running track, aluminum, anodized, pre-drilled	3500 (11' 5 25/32")	24839
	6000 (19' 8 7/32'')	24795
	cut to size	24796

Panel attachment component installation

Sliding shutter width calculations







AB = System width

LMB = Inside clearance

AL = Number of sliding shutters

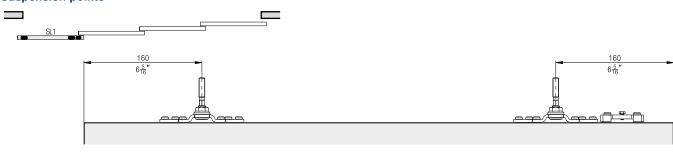
SLB = Sliding shutter width

P = Sliding shutter overlap

LS = Running track

FS = Guide track

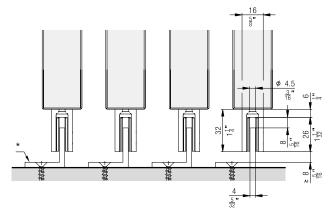
Suspension points

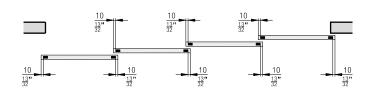




Hawa Frontslide 60 A Telescopic 4

Guides





Accessories

- Sliding shutter bolts from page 190

Planning/execution

- Corrosion resistance class 4 in accordance with EN 1670 (very good resistance)
- Wind resistance class overview from page 198

Further information about the product can be found on www.hawa.com.

^{*} to be provided by customer